

Agenda:

- 1. What is CVI?
- 2. Vision and the Brain.
- 3. Philosophy/goal
- 4. Typical IEP goals when not considering characteristics of CVI
- focusing on language and language learning opportunities while trying to support vision.
- characteristics of CVI supported by video examples when available and how these typically interfere with our standard intervention strategies.
- 7. questions



What is CVI?

- Used to describe a condition when a person is visually unresponsive but has a normal eye exam or an eye exam that can not explain the abnormal function
- The brain is unable to process the visual information sent to it from the eyes through the visual pathways



Etiology:

- At least 60% of children with neonatal hypoxicischemic encephalopathy have cerebral visual impairment.
- PVL (periventricular leukomalacia) in preterm infants (lower visual field, visual guidance, extracting information from a visually loaded environment)
- Head injury
- Infections
- Metabolic disease

Multiple births



Cortical/Cerebral Visual Impairment

 "....is now the commonest cause of visual impairment in children in developing countries, is increasing in prevalence due to improved perinatal care and survival of young children with profound neurological disease"

Matusuba, et.al. 2006, Dev. Med. Child Neurology



Cerebral Visual Impairment


Functional Vision disorder

A neurological disorder resulting in bilateral impairment of visual acuity caused by damage to the CNS, meaning visual acuity is reduced as a result of non-ocular disease.

The impairment is due to damage to the visual cortex and/or the posterior visual pathways
(Jan&Groenveld,1993)



CVI	
Cortical Visual Impairment – bilateral damage to the visual pathways and/or the Occipital lobe. (Jan et al, 2000)	
Cerebral Visual Impairment/ Brain Damage related vision loss - damage to the cortex and also in other parts of the brain (Hyvarinen, 2004)	
Visual disorder due to neurological damage	
	_
Vision and the brain	
Much of vision is due to the	
processing of visual	
information	
Estimated that over 40% of	
brain is devoted to visual	
function (Dutton 2006)	



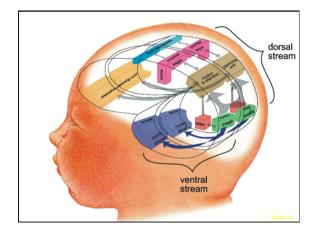
Visual motor disturbances such as: • moving the eyes to direct visual attention to an object, • fixating on an object of interest, • shifting fixation and gaze to a new visual stimulus, • and accomplishing fine motor tasks such as copying a drawing Visual spatial disturbances such as: • localization of objects, • judgment of direction and distance of objects, • orienting the body in relation to the physical world (the "Where is it?" aspect of vision) posterior parietal (occipital) lobe lesions

Visual perceptual disturbances such as: • Difficulty with discrimination, • Recognition (don't know familiar person until hear voice) • and integration of visual images and objects (the "What is it?") (inferior posterior temporal lobe lesions)



Most common missed diagnosis according to Dutton...

Lack of periventricular white matter (periventricular leukomalacia) can not only cause cerebral palsy but it can cause visual problems in isolation.



Prognosis

- Most patients with CVI will not regain normal vision. However improvement is usually seen over time. (Good, 2001)
- The prognosis is in correlation to the general neurological damage.



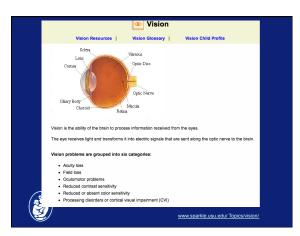
 The behavior of children with CVI is so characteristic that whoever is skilled in observing and detecting their visual behaviors, can save them from costly and invasive tests. The information that the parents provide is critical in the assessment process.

(Jan & Groenveld, 1993)



CVI should be considered when...

- Normal or near normal eye exam that can not explain the child's behavior
- A history or presence of neurological problems
- The presence of behavioral responses to visual stimuli that are unique to CVI
 **Child may have additional ocular impairments



Characteristics of CVI

(Roman-Lantzy 2007)

OFTEN:

- Strong color preference, especially for red or vellow
- Need for movement to elicit or sustain attention (either viewer OR the object viewed needs to move)
- Visual latency (delayed response in looking)
- Visual field preferences
- Difficulty with visual complexity or sensory complex/competing information



Characteristics of CVI

(Roman-Lantzy 2007) continued

- Light gazing and non-purposeful gaze
- Difficulty with distance viewing absent of atypical visual reflexes
- · Difficulty with visual novelty
- Absence of visually guided reach (can't look at and reach/touch an object at the same time)
- *** vision is not static and can change over time



My GOAL may be different from a vision specialist's goals/objectives:

- Primary goal is creating and expanding communication opportunities
- primary goal is not increased use of vision BUT we do want to encourage vision as an adjunct to being a more competent mmunicator

Typical inappropriate communication goals I see for children diagnosed with characteristics of CVI, complex motor and cognitive difficulty include:



 Student will identify requested object/photo/ symbol from a field of two
 Student will communicate a choice from a field of two objects/photos/symbols
 Student will match picture symbol to object

Patient photos or videos

Typical Progress Report Summary:

- Student inconsistently looks at options
- · Students eye gaze is too quick/fleeting to interpret
- · Student is too distractible to attend to task
- Student demonstrates maladaptive behavior when presented with communication choices
- Student does not consistently identify symbols suggesting poor comprehension of vocabulary



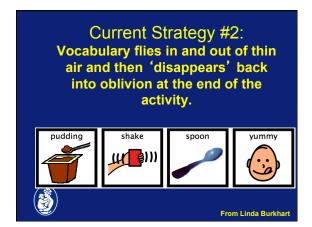
Why these outcomes? • GOALS REQUIRE CHILD TO: - Visually attend/regard complete fiel - Visually track - Visually do a point-to-point shift - Visually confirm with joint attention to partner Patient photos or videos



Additional thoughts Communication is not 'choice making' 'COMMUNICATION' means that we don't already know what the person wants to say Some children are most interested in the social process, not the message Patient photos or videos



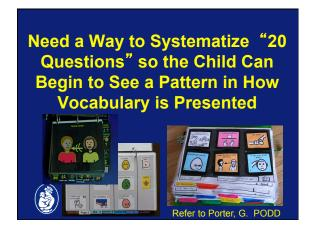






We need to present vocabulary that remains constant (does not disappear) and is in a predictable location.





Strategy: Partner Assisted Auditory - Visual Scanning Remove need to visually shift gaze Eliminate the need for communication success to

Strategy: Partner Assisted Auditory - Visual Scanning

- Supports expansion of language beyond nouns/objects
- Reduces random presentation of symbols that have to be consciously processed as new, each time.









Strategy: Partner Assisted Auditory - Visual Scanning Remove need to visually shift gaze Eliminate the need for communication success to be based on symbols

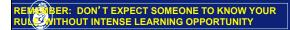
 Supports expansion of language beyond nouns/objects

******I learned first from Linda Burkhart
and Gayle Porter

considerations Comprehension of spoken language - Only familiar? Will attend to novel language? Will learn after repeated consistent exposure?

Responds affirmatively to all options

- Does not yet understand 'confirmation' of choice?
 Is more interested in the social connectedness and is excited by the process?
- Is receptive to all options…really doesn't care?



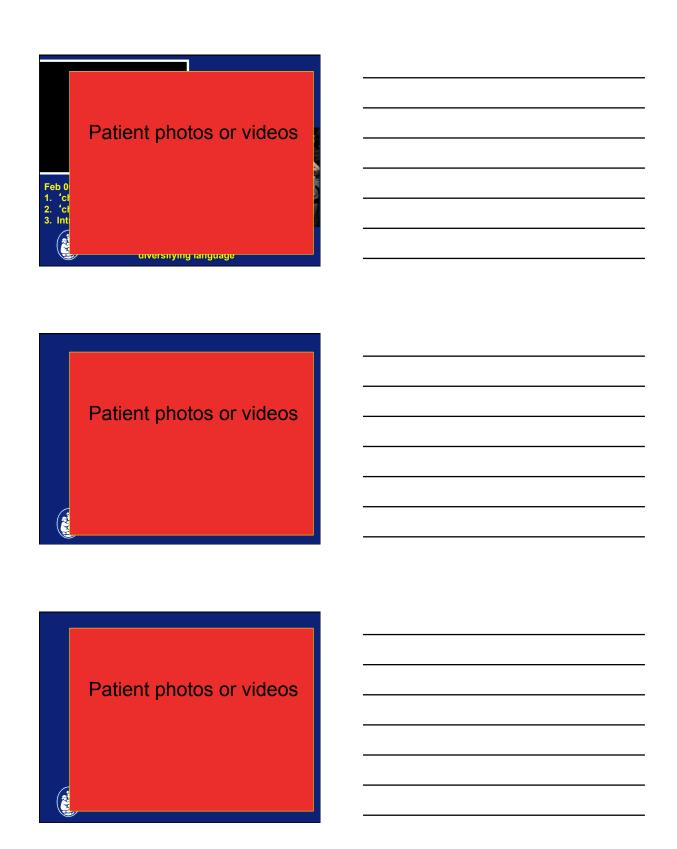
Video and material review

- · Not elegant
- Part of a diagnostic session in which I focus on quickly assessing as many variables as possible
- In most instances, these videos represent the FIRST time child is introduced to this concept or an expanded feature of this concept.

Otherwise, goals have been as previously described.

When watching each video... when you get concerned with the amount of time or the labor required, think about what the alternative





1. Strong Color Preference

- Unclear how or why attraction to a particular color evolves
- Possibly learned through repeated and consistent exposure
- 55% red; 34% yellow; 11 green, pink, blue (Pediatric View Study Lantzy and Roman 2002-2007)
- Roman discusses preferred color as 'visual anchor' for drawing attention



2. Difficulty with Visual Complexity


- Complexity of visual field
- Complexity of visual symbols/patterns
- · Complexity of visual plus auditory



Complexity


- Visual complexity compounds visual difficulties
- Complexity is one of the hardest characteristics to resolve




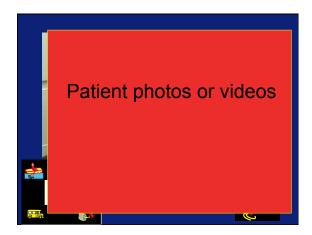
















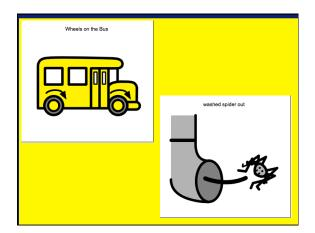


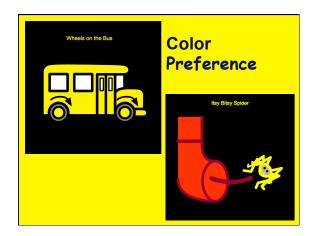


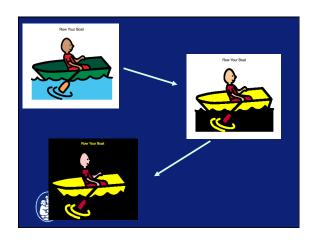


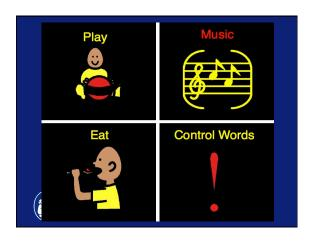




















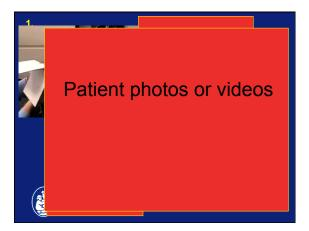


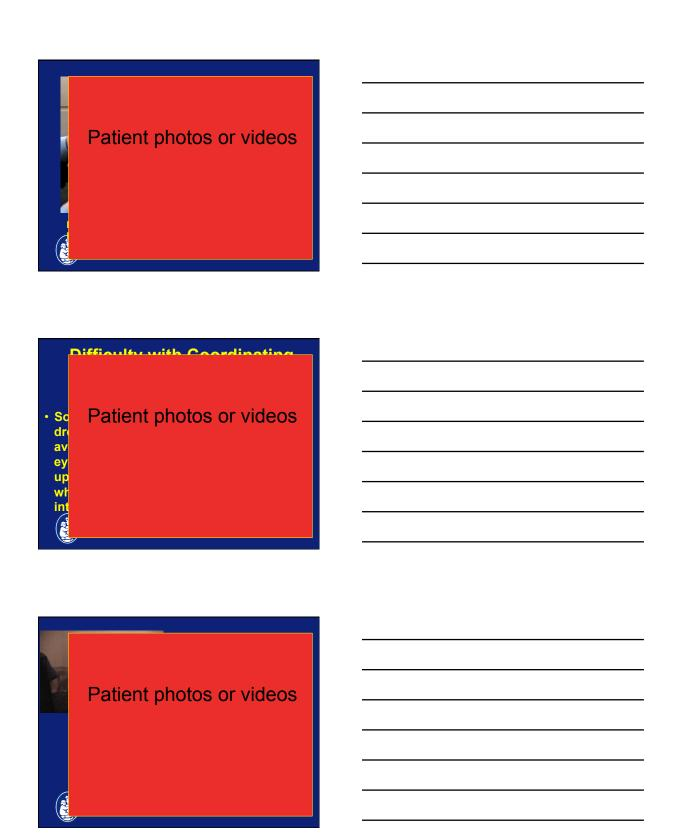





Complexity of sensory environment

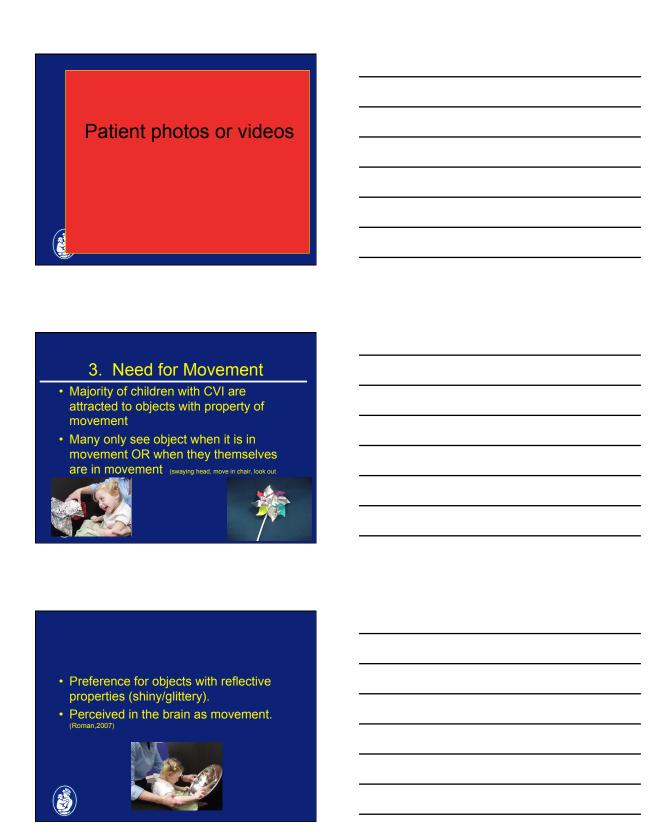
- For some, visual attention can occur ONLY when there is not competing sensory input.
 - may need to wait for child to stop visually regarding before giving verbal praise.
 - Minimize other movements, sound, etc. in room.
 - For many children 'vision will always lose' with competing sensory input.

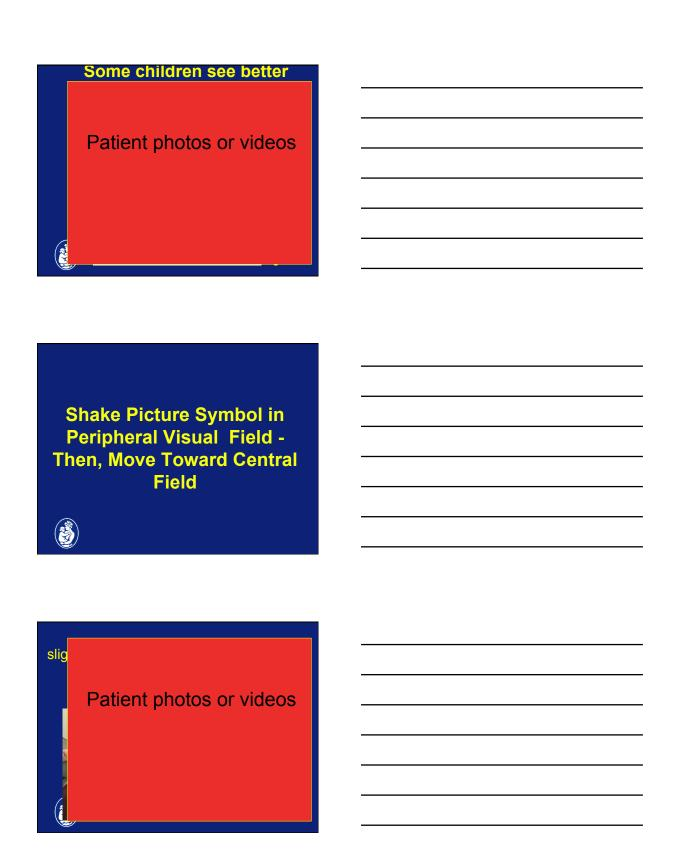
















Communication Intervention

- Slight movement of objects or symbols being presented
- Closely observe head and eye movement and impact on visual attention and participation.



4. Visual latency

- Delayed response in looking from time target is presented to when item is visually regarded. (seen in children with minimal amounts of consistent vision)
- Other impact of latency include fatigue, over stimulation or minimal practice time



Patient photos or videos

Intervention for communication

- Allow plenty of time (varies by person)
- May not always require visual attention to communicate
- Minimize competing sensory input as 'vision will always lose'



Visual Field Preference (cont' d)


 Many show a mixed field preference by eye (may notice position of object with one eye, then turn head to exam object with other eye)

It is rare that central vision is preferred for children with CVI




Patient photos or videos

Visual Field Differences children show a variety of differences in visual fields May change - improve and worsen May be like "Swiss Cheese"







"When a child with CVI needs to control his head, use his vision, and perform fine motor tasks, the effort can be compared to a neurologically intact adult learning to knit while walking a tightrope." http://www.tsbvi.edu/outreach/seehear/fall98/cortical.htm	
Intervention	
Note where a child will attend to objects and pictures at any	
given time and make appropriate adjustments	
 Recognize that 'looking' is not always done in a standard manner. Encouraging child to have head and eyes forward may actually sabotage the child's success. 	
Communication supports must be versatile enough to continue, even when vision cannot be successfully engaged and suit the dynamic nature of useable vision.	
	•
Consideration	
Considerations:	
■Use light to highlight objects/symbol.	
Minimize other competing light in the environment	
■ computer may be used to attract visual attention	
pn' t demand eye contact.	

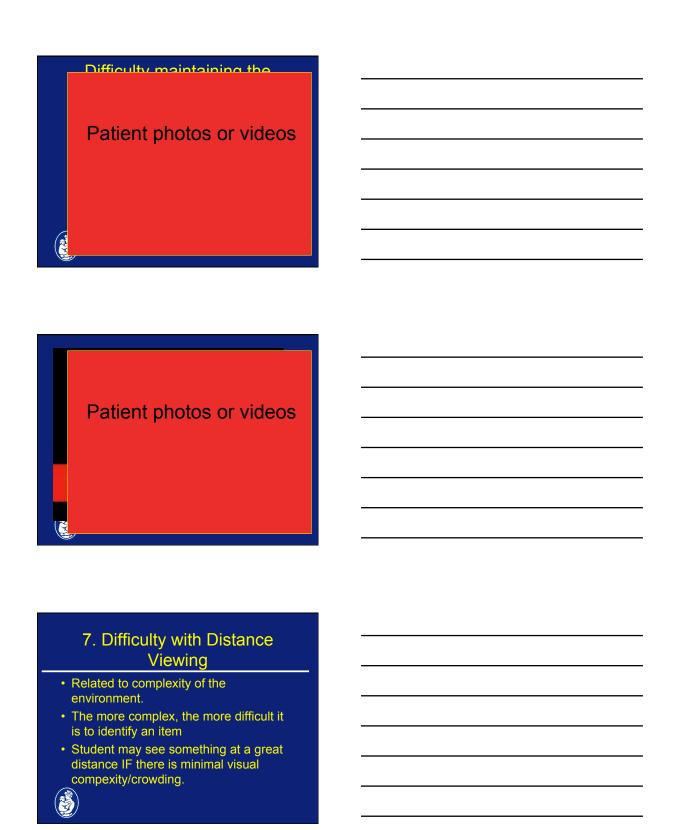


6. Light gazing and nonpurposeful gaze

- May gaze (and be attracted to) light from window or light from overhead light
- May be used as a strategy to avoid overly confusing/overwhelming visual array.
- Some students can not look and listen simultaneously, thus will look away from target toward a blank wall or light when listening



Patient photos or videos



Possible intervention consideration: **Bring pictures close for** attention, bring back for focus 8. Difficulty with visual novelty • Child may attend to familiar patterns only • New items may be ignored OR child may respond with great agitation/fear to novel items ■Build a repertoire for communication by using functional objects and symbols that are meaningful to the child. ■Provide repeated and consistent/predictable opportunities to learn new visual information by pairing a visual with the activity. Make it part of the routine and ideally pair it with something that is already familiar.

9. Absence of visually guided reach

- Looking and reaching appear as two separate events (may look, then look away, then touch)
- Often is misinterpreted
 - "look before you touch"
 - "you have to look at what you are touching"



"she didn't mean that because she wasn't even looking"

So....I've demonstrated a lot of partner-assisted auditory/visual scanning



Why partner assisted Auditory - Visual Scan?

- A consistent approach-
 - Language is delivered using the same approach across communication partners and is presented in a regular order using consistent language.
- Eliminates need to shift eye gaze-
 - Many individuals (especially those with cortical visual impairment) have difficulty shifting their eye gaze from one place to another to visually regard options (i.e., when several items are simultaneously placed on a display board).

Capitalizes on strong auditory skills, while still encouraging the use of vision.

- Communication becomes more predictable-
 - With frequent exposure to the same information, the individual has the opportunity to become familiar with both the vocabulary and representation used during scanning.
- Paces the partner and reduces language load presented to the individual
- Eliminates the need for communication success to be based on visual symbols

Supports expansion of language beyond houns/objects and choice making (e.g. "I like this!" or "That's funny!").

Assessment

• "Our lives teach us who we are"

- Salman Rushdie



Remember...

- Due to the complexity of their needs, children with CVI may not spontaneously develop the early communication behaviors that we generally rely on to inform our practice.
- BE CAREFUL! DO NOT wait (and wait) for a "spontaneous combustion of skill"!



Past experience

Vygotsky (1978) argued that assessments where the examiner does not actively intervene provides data on the child's past history and present functioning, but NOT on the child's potential for learning.



"the 'zone of proximal development',
where children develop language by solving
communicative challenges with the help of more
competent members of their language
environment." Renner, 2003 p 82





Multiple skills in every task (Porter, 2008)

- Sensory
 - See, hear, feel the materialsFeedback to move body
- Motor
 - Facial expression, body movements, looking, pointing, gesture, activating a switch, speech, etc.
- Cognitive
- Social-emotional
- Communication



What are we assessing?

Because of the lack of clear feedback or response from the child:

- Partners may edit their interactions
- Provide minimal language learning opportunities
- Fear that 'more is too much' and 'less is instructional'
- Thus minimizing the rich language learning ironment

Aided Language learning opportunities

"The attitudes and expectations of people in the environment may to some extent influence all children's language development, but they may be critical for children who use alternative forms because these children depend on the means and opportunities provided by professionals."

von Tetzchner & Grove, 2003 p.15



Several parents have told me that they thought successful expressive language must 'mean something' to you or be contextually related Think of typically developing children who randomly talk...sometimes it is evident that their objective is to simply 'have the floor' and they have little interest in the form or content of the message If we have time.... Frequently Asked Questions He can't choose between two items consistently. How could he be ready for more language? Frequently Asked Questions He doesn't have a consistent and reliable yes/ no. Shouldn't we establish that prerequisite first?

Frequently Asked Questions It looks like she is not even paying attention when we model. Doesn't she need better attention skills first? Frequently Asked Questions Shouldn't she demonstrate consistency with objects before we use two dimensional representations? **Learning to Understand the** Child's Communication Golden rule: In the beginning, the responsibility is YOURS Be a good observer Provide commentary to what you see Consistently respond to behaviors Engineer success when the child can not do it herself.

Remember:	-
We CO-construct communication with	
typical early language learners, why wouldn't the child with complex needs require the same thing?	
require the same thing?	
Who wales the mile?	
Who makes the rule?	
The child's goals of communication may not be what YOU think they should be.	
Respect the child's agenda, and she'll learn to respect yours	
Possible agenda	
I just want you to interact with me	
I' Il know what I mean to say once you help me say it!	
Let's explore together	-
I want the 'use' - I don't care about form or content!	-

Possible agenda (continued)

- I am not interested in saying "I have to go to the bathroom"....so I will not pay attention to your instruction
- I AM interested in saying "It is yucky" (because I like your reaction) and I WILL pay attention to that!



Take Home:

- Children with CVI require consistent and predictable opportunities to experience and manipulate language.
- Language exposure and success should be built upon - but not dependent on - engaging vision.



